

Alfa Laval AC900/ACH900

Brazed plate heat exchanger for air conditioning and refrigeration

Introduction

Alfa Laval AC brazed plate heat exchangers provide efficient heat transfer with a small footprint. They are specifically designed to work in air conditioning and refrigeration applications as evaporators and condensers in chillers and heat pumps.

Applications

- Evaporator
- Condenser

Benefits

- Compact
- Easy to install
- Self-cleaning
- Low level of service and maintenance is required
- All units are pressure and leak tested
- Gasket free

-

Branded Features

DynaStatic™	Flexible refrigerant distribution
FlexFlow™	Superior thermal performance
IceSafe	Controlled, non-destructive freezing
PressureSecure	Unparalleled strength for demanding duties
REFuture	A future-proof investment for tomorrow's refrigerants
ValuePlus	Total support – with value-adding options to fit your needs
	FlexFlow™ IceSafe PressureSecure REFuture

Design

The brazing material seals and holds the plates together at the contact points ensuring optimal heat transfer efficiency and pressure resistance. Using advanced design technologies and extensive verification guarantees the highest performance and longest possible service life.

Different pressure ratings are available for different needs.



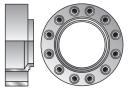
The channel design provides optimal efficiency in the most compact design.

The design guarantees the best performance in both full- and partial-load conditions.

Designed for high-efficiency applications, such as those applications with high evaporation temperature and low water/ brine pressure drop. This results in reduced environmental impact and lower costs.

The integrated distribution system ensures an even distribution of the refrigerant throughout the plate package.

Examples of connections





Compact flange

Grooved connection

Soldering

Technical Data

Standard materials

Cover plates	Stainless steel
Connections	Stainless steel
Plates	Stainless steel
Brazing filler	Copper

Dimensions and weight ¹

A measure (mm)	18 + (2.41 * n)	
A measure (inches)	0.71 + (0.09 * n)	
Weight (kg) ²	41.5 + (1.39 * n)	
Weight (lb) ²	91.49 + (3.06 * n)	

¹ n = number of plates

² Excluding connections

Standard data

Volume per channel, litres (gal)	(S1–S2) 0.7 (0.1849)
	(S3–S4) 0.7 (0.1849)
Max. particle size, mm (inch)	1.1 (0.043)
Max. flowrate ¹ m ³ /h (gpm)	507 (2232.3)
Flow direction	Parallel
Min. number of plates	10
Max. number of plates	218

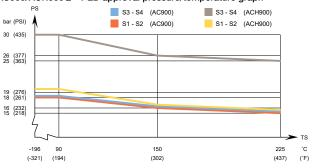
¹ Water at 7 m/s (23.0 ft/s) (connection velocity)

Dimensional drawing

Measurements in mm (inches)

Design pressure and temperature

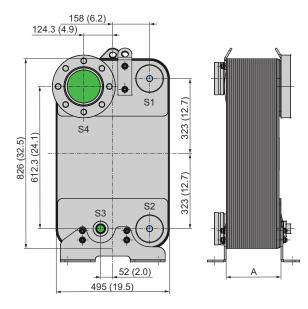




Designed for full vacuum.

Alfa Laval plate heat exchangers are available with a wide range of pressure vessel approvals. Please contact your Alfa Laval representative for more information.

NOTE: Values above are to be used as an indication. For exact values, please use the drawing generated by the Alfa Laval configurator or contact your local Alfa Laval representative.



This document and its contents are subject to copyrights and other intellectual property rights owned by Alfa Laval AB (publ) or any of its affiliates (jointly "Alfa Laval"). No part of this document may be copied, re-produced or transmitted in any form or by any means, or for any purpose, without Alfa Laval's prior express written permission. Information and services provided in this document are made as a benefit and service to the user, and no representations or warranties are made about the accuracy or suitability of this information and these services for any purpose. All rights are reserved.