

AlfaNova – the first fusion-bonded plate heat exchanger

A product brochure for AlfaNova within Industrial Refrigeration



AlfaNova

A new concept for plate heat exchangers

Out of the extreme heat in our furnaces comes AlfaNova, the first 100 percent stainless steel plate heat exchanger. Applications with temperature and pressure fatigue conditions that would destroy a conventional brazed heat exchanger are no match for the rugged AlfaNova.

The secret is AlfaFusion, a unique bonding technology patented by Alfa Laval. Resulting in the world's first fusion bonded plate heat exchanger, AlfaFusion has stunned specialists in the brazing field. Extensive laboratory tests have shown, that AlfaFusion is very close to welding.

The compact, high-performance AlfaNova offers levels of hygiene and corrosion resistance unmatched by any other brazed heat exchanger on the market. It also has the muscle to replace traditional high-capacity heat exchangers in a wide range of applications.

AlfaNova is a new concept for plate heat exchangers, available only from Alfa Laval.



Simply superior!

The high-performance AlfaNova is based on a new bonding technology called AlfaFusion, patented by Alfa Laval. The process is so innovative, that it has taken even brazing specialists by surprise. The AlfaNova fusion-bonded plate heat exchanger actually has the mechanical strength of a welded PHE!

AlfaFusion technology is based on Transient Liquid Phase (TLP) bonding, a method to join components in plate heat exchangers. The principle is, that stainless steel pieces are in contact with each other and – close to the melting point – bond together. The material in the joints therefore consists of material from the original pieces. Therefore, AlfaNova heat exchangers are made out of 100 percent stainless steel.

Arduous testing

To guarantee safety, reliability and durability, we subjected AlfaNova to arduous testing, both in our own labs and externally.

Inspecta has validated the production process. Grain growth in the material following heat treatment was investigated, and a micro-structure analysis was undertaken. A number of certification bodies conducted burst testing, confirming a burst pressure several times higher than the design pressure.

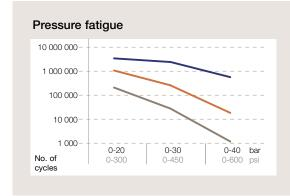
At Alfa Laval we conducted extensive tests in our own laboratories. These included tests for pressure fatigue, thermal fatigue, heat transfer performance, and corrosion resistance.

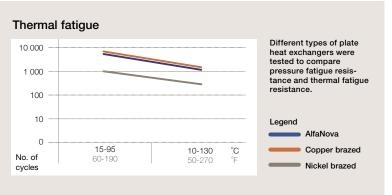
AlfaNova was tested in three different temperature and flow programmes and



AlfaNova is a fruit of innovative technology, brought forth by intense research.

long-term testing has been carried out in various corrosive environments. We can now confirm that AlfaFusion is the technology of the future for plate heat exchangers. AlfaNova is the first fusion-bonded PHE. Fusion-bonding offers a new concept for plate heat exchangers, available only from Alfa Laval.







Ingenious function – superior cost-efficiency

Out of the AlfaFusion technology we have created a new heat exchanger platform – AlfaNova. The AlfaNova heat exchangers are developed mainly for NH₃ applications and all the demands connected to them. We have put in all the experience from more than 25 years of heat exchanger deliveries to the Industrial Refrigeration NH₃ market. AlfaNova's can be used in all types of applications when NH₃ is used as refrigerant or when hygienic demands are crucial.

Applications

The AlfaNova offers a gasket-free solution for heat exchangers in refrigeration circuits with both flooded flow and dry expansion systems. As the AlfaNova is made of 100 percent stainless steel, it is highly corrosion resistant. It is hermetic, hygienic and safe. The AlfaFusion technology gives high mechanical strength and a long working life. The well-known Alfa Laval plate pattern means high heat transfer performance in relation to surface.

Typical duties are evaporators, condensers, desuperheaters, oil coolers and economizers. Low need of charging means that AlfaNova is superb for both residential and industrial air conditioning and for NH₃ refrigeration plants.

Advantages

By using the corrugated plate heat exchanger concept, a high turbulent flow is created with low fouling tendencies. Thus AlfaNova is very efficient regarding heat transfer. AlfaNova has a very compact design as it is without a frame up to a design pressure at 30 bar. The hold-up volume is reduced and it requires very little maintenance.

In comparison with the competing heat exchanger technologies, AlfaNova offers several advantages:

- an extreme compact design cuts the installation costs as less space is needed
- high corrosion resistance
- the heat transfer efficiency gives high COP values
- reduced maintenance
- low refrigerant volume
- · absolutely gasket-free
- High temperature resistance

Plate and connection arrangements

AlfaNova can be deigned with a several number of plates in single or multi pass. Many types of connection interfaces make it easy to find the right solution for every demand. The connection can be on the S side or on the T side.

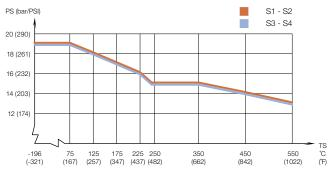
Material

The AlfaNova's consists of thin corrugated stainless steel plates which are fusion joined together in a vacuum furnace. The material in the plates is AISI 316.

Characteristics

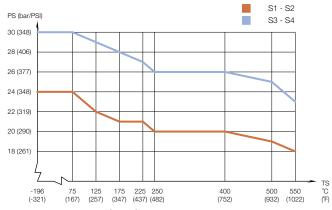
The plates have different patterns of corrugation for all kinds of flow and temperature approaches. For AlfaNova 400 you can reach an extremely low approach.



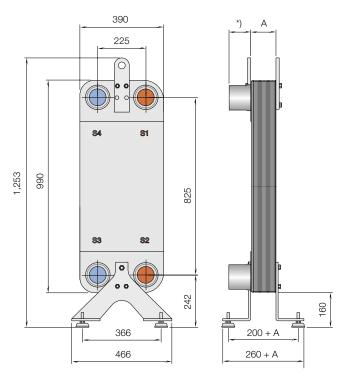


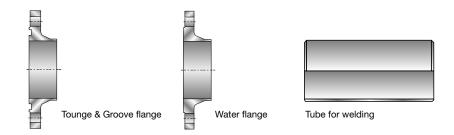
Min temperature -50 $^{\circ}\text{C}$ (-58 $^{\circ}\text{F}) with connection tubes made of carbon steel.$

AlfaNova HP 400 - PED approval pressure/temperature graph*



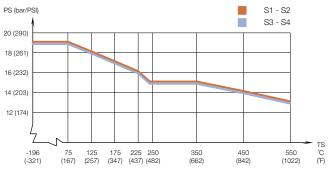
Min temperature -50 $^{\circ}\text{C}$ (-58 $^{\circ}\text{F}) with connection tubes made of carbon steel.$





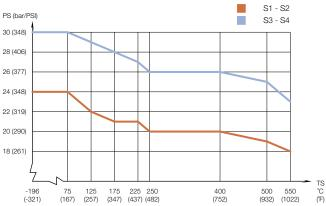
Numb	er of M plates		30	60	90	150	190	230
Input data	Qn	kW	155	320	480	760	900	1,060
Water	m water	kg/h	26,540	54,800	82,200	130,200	154,100	181,500
Inlet: Ti = 12°C Outlet: To = 7°C	ΔP water	kPa	71	76	77	74	68	69
	ΔP Ammonia	kPa	8	8	8	8	8	8
Refrigerant = NH ₃	LC	mm	80	159	238	397	503	609
Te = 4°C	VH ₂ O	dm³	11.1	22.2	33.3	55.2	70.3	85.1
	VNH ₃	dm³	10.4	21.5	32.5	54.8	69.6	84.4
	Net weight	kg	84	126	168	252	308	364
	Operating weight	kg	96	150	203	311	383	454
	Heating surface	m²	8.4	17.3	26.3	44.3	56.2	68.2

^{*} For exact values please contact your local Alfa Laval representative.



Min temperature -50 $^{\circ}\text{C}$ (-58 $^{\circ}\text{F}) with connection tubes made of carbon steel.$

AlfaNova HP 400 - PED approval pressure/temperature graph*



Min temperature -50 $^{\circ}\text{C}$ (-58 $^{\circ}\text{F}) with connection tubes made of carbon steel.$

1,253 990 390

225

366

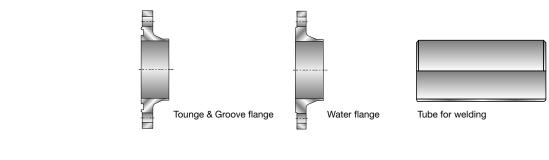
466

242

160

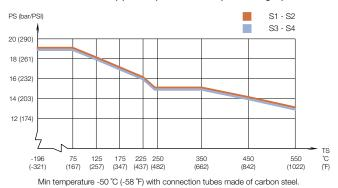
200 + A

260 + A

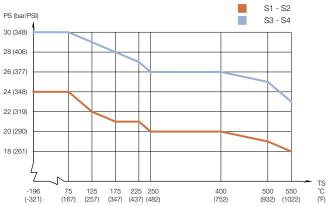


Number of H plates		30	60	90	150	190	230	
Input data	Qn	kW	115	240	360	590	740	885
Water	m water	kg/h	19,690	41,100	61,650	101,000	126,700	151,600
Inlet: Ti = 12°C Outlet: To = 7°C	ΔP water	kPa	92	100	100	100	100	100
	ΔP Ammonia	kPa	11.3	11.4	11.3	11.2	11.2	11.3
Refrigerant = NH ₃	LC	mm	80	159	238	397	503	609
Te = 3°C Superheat = 8°C	VH ₂ O	dm³	11.1	22.2	33.3	55.2	70.3	85.1
Tsubc = 5°C	VNH ₃	dm ³	10.4	21.5	32.5	54.8	69.6	84.4
Tcond = 40°C	Net weight	kg	84	126	168	252	308	364
	Operating weight	kg	95	148	201	308		450
	Heating surface	m²	8.4	17.3	26.3	44.3	56.2	68.2

^{*)} Depending on type of connection. * For exact values please contact your local Alfa Laval representative. Tounge & Groove flange Water flange Tube for welding



AlfaNova HP 400 - PED approval pressure/temperature graph*



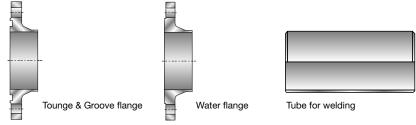
Min temperature -50 $^{\circ}\text{C}$ (-58 $^{\circ}\text{F}) with connection tubes made of carbon steel.$

390

225

S1



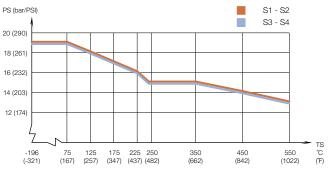


,253

Number of M plates			30	60	90	150	190	230
Input data	Qn	kW	165	340	510	850	1,085	1,300
Water	m water	kg/h	11,630	23,970	35,950	59,920	76,490	91,650
Inlet: Ti = 25°C Outlet: To = 40°C	ΔP water	kPa	100	100	99	99	100	100
	ΔP Ammonia	kPa	10	10.4	10.6	11.1	11.8	12.3
Oil ISO VG 68	LC	mm	80	159	238	397	503	609
Inlet: Ti = 80°C Outlet: To = 55°C	VH ₂ O	dm ³	11.1	22.2	33.3	55.2	70.3	85.1
Outlet. 10 = 55 C	V _N H ₃	dm ³	10.4	21.5	32.5	54.8	69.6	84.4
	Net weight	kg	84	126	168	252	308	364
	Operating weight	kg	104	166	229	353	437	520
	Heating surface	m²	8.4	17.3	26.3	44.3	56.2	68.2

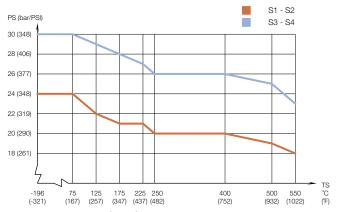
160

²⁴² 366 200 + A 466 260 + A*) Depending on type of connection. * For exact values please contact your local Alfa Laval representative.

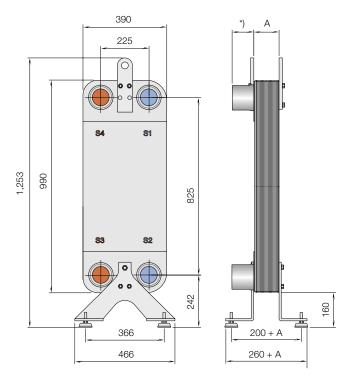


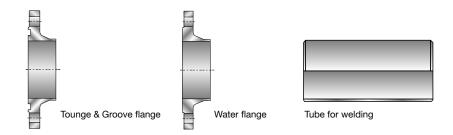
Min temperature -50 $^{\circ}\text{C}$ (-58 $^{\circ}\text{F}) with connection tubes made of carbon steel.$

AlfaNova HP 400 - PED approval pressure/temperature graph*



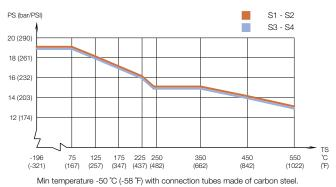
Min temperature -50 $^{\circ}\text{C}$ (-58 $^{\circ}\text{F}) with connection tubes made of carbon steel.$



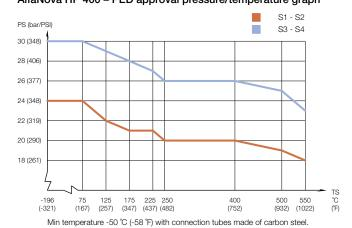


Numb	er of M plates		30	60	90	150	190	230
Input data	Qn	kW	175	370	565	940	1,200	1,450
Water	m water	kg/h	18,840	39,840	60,840	101,200	129,200	156,100
Inlet: Ti = 31°C	ΔP water	kPa	39	41	42	44	47	49
Outlet: To = 39°C	LC	mm	80	159	238	397	503	609
Superheat = 41°C	VH ₂ O	dm³	11.1	22.2	33.3	55.2	70.3	85.1
Tc = 75°C	VNH ₃	dm³	10.4	21.5	32.5	54.8	69.6	84.4
	Net weight	kg	84	126	168	252	308	364
	Operating weight	kg	95	149	203	310		454
	Heating surface	m²	8.4	17.3	26.3	44.3	56.2	68.2

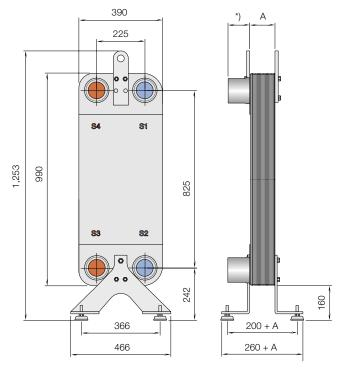
^{*} For exact values please contact your local Alfa Laval representative.

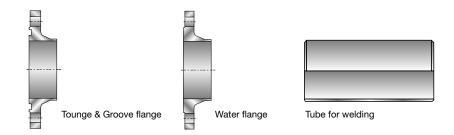


AlfaNova HP 400 – PED approval pressure/temperature graph*

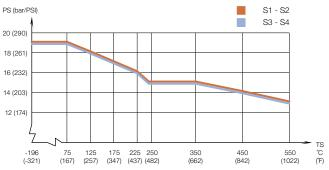


* For exact values please contact your local Alfa Laval representative.



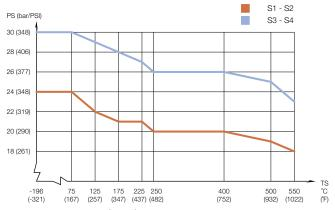


Numb	er of M plates		30	60	90	150	190	230
Input data	Qn	kW	170	360	565	940	1,200	1,450
Water	m water	kg/h	18,290	38,730	60,780	101,100	129,100	156,000
Inlet: Ti = 25°C	ΔP water	kPa	38	40	43	44	47	50
Outlet: To = 33°C	LC	mm	80	159	238	397	503	609
Refrigerant = NH ₃	VH ₂ O	dm³	11.1	22.2	33.3	55.2	70.3	85.1
Tc = 35°C Gas inlet = 75°C	V _N H ₃	dm³	10.4	21.5	32.5	54.8	69.6	84.4
Gas inlet = 75 C	Net weight	kg	84	126	168	252	308	364
	Operating weight	kg	95	191	203	310		454
	Heating surface	m²	8.4	17.3	26.3	44.3	56.2	68.2

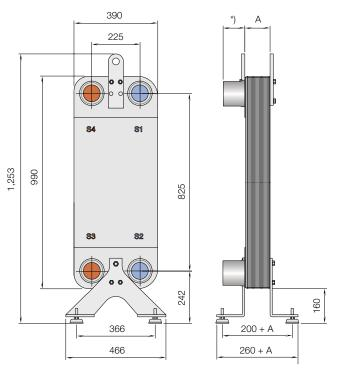


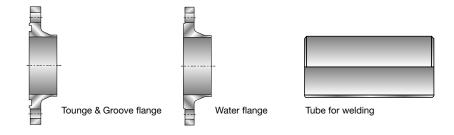
Min temperature -50 $^{\circ}\text{C}$ (-58 $^{\circ}\text{F}) with connection tubes made of carbon steel.$

AlfaNova HP 400 - PED approval pressure/temperature graph*



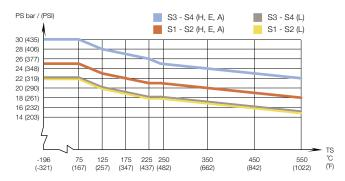
Min temperature -50 $^{\circ}\text{C}$ (-58 $^{\circ}\text{F}) with connection tubes made of carbon steel.$





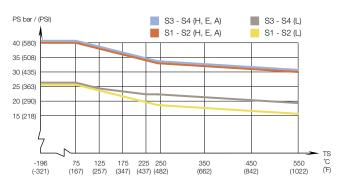
Number of M plates			30	60	90	150	190	230
Input data	Qn	kW	100	210	320	530	655	760
Hot side, Condenser Refrigerant NH ₃ Tc = -8°C Gas inlet: = 50°C	dP ammonia flooded	kPa	6.6	6.7	6.9	7.1	7.3	7.4
	LC	mm	80	159	238	397	503	609
	VNH ₃ CONDENSER	dm³	11.1	22.2	33.3	55.2	70.3	85.1
	VNH ₃ FLOODED	dm³	10.4	21.5	32.5	54.8	69.6	84.4
Cold side, Evaporation	Net weight	kg	84	126	168	252	308	364
Refrigerant NH ₃ Flooded	Operating weight	kg	88	134	180	273		396
Te = -12°C	Heating surface	m²	8.4	17.3	26.3	44.3	56.2	68.2

 $^{^{\}ast}$ For exact values please contact your local Alfa Laval representative.

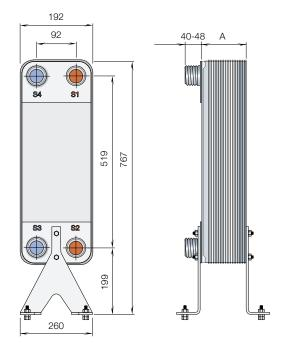


Min temperature -10 °C (14 °F) with connection tube made of carbon steel.

AlfaNova HP 76 - PED approval pressure/temperature graph*



Min temperature -10 °C (14 °F) with connection tube made of carbon steel.





Outside threaded



Inside threaded



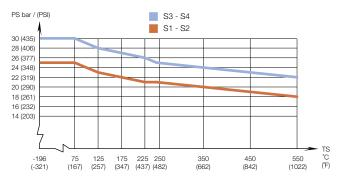
Soldering



Welding

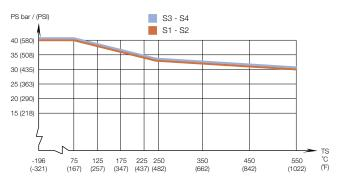
Numb	per of H plates		30	50	64	80	100
Input data	Qn	kW	90	155	200	265	330
Water	m water	kg/h	5,167	8,898	11,480	15,210	18,940
Inlet: Ti = 25°C Outlet: To = 40°C	ΔP water	kPa	14.5	16	18.8	19.8	21.3
	ΔP Oil	kPa	66.9	68.4	75.3	75.9	77.7
Oil ISO VG 68	LC	mm	96.6	153.6	193.5	239.1	296.1
Inlet: Ti = 80°C Outlet: To = 55°C	VH ₂ O	dm³	3.7	6.2	8	10	12.5
Outlet: 10 = 55°C	V Oil	dm³	3.5	6.0	7.8	9.8	12.3
	Net weight	kg	33.2	46.6	53.3	66.7	80.1
	Operating weight	kg	39.9	57.9	66.9	84.8	103
	Heating surface	m²	3	5	6.4	8	10

 $^{^{\}star}$ For exact values please contact your local Alfa Laval representative.

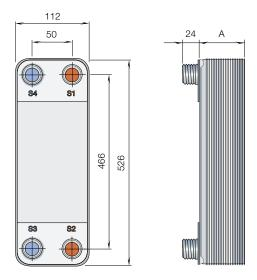


Min temperature -10 °C (14 °F) with connection tube made of carbon steel.

AlfaNova HP 52 - PED approval pressure/temperature graph*



Min temperature -10 °C (14 °F) with connection tube made of carbon steel.









Inside threaded



Soldering



Welding

Numb	er of H plates		30	50	64	80	100
Input data	Qn	kW	55	98	125	155	180
Water Inlet: Ti = 25°C	m water	kg/h	3,877	5,626	7,176	8,898	10,330
	ΔP water	kPa	24	30	32	35	36
Outlet: To = 40°C	ΔP Oil	kPa	90	98	98	98	90
Oil ISO VG 68	LC	mm	84	132	165	204	252
Inlet: Ti = 80°C Outlet: To = 55°C	VH ₂ O	dm³	1.42	2.38	3.04	3.8	4.75
Outlet: 10 = 55 C	V Oil	dm³	1.3	2.3	3.0	3.7	4.7
	Net weight	kg	9.1	13.7	16.9	20.6	25.2
	Heating surface	m²	1.53	2.55	3.26	4.08	5.1

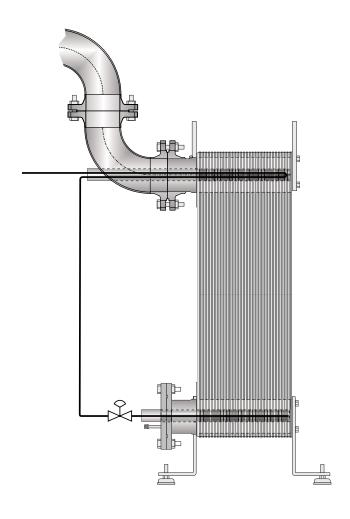
^{*} For exact values please contact your local Alfa Laval representative.

Suction-X ammonia DX boosting system

Suction-XTM is an integrated system to boost the COP in an Ammonia-DX plant. The high latent heat of Ammonia and its low sensible heat require a relatively high super-heat to secure a stable signal for an even control of the expansion valve. The arrangement provides the required superheat in a simple way.

Hot condensate is let into the exit port area through a surface enhanced tube. The evaporator operates with wet evaporation throughout. Droplets hitting the hot tube will break into smaller droplets, evaporate and superheat together with the main gas flow. The heat transfer area will now be smaller or the evaporation temperature higher.

Together with the 2-phase flow distributor the Integrated Suction Gas heater boosts the performance over a wider range of loads.



AlfaNova CIP

A problem frequently encountered in almost all applications where heat exchangers are used, is the build-up of deposits on heat transfer surfaces. This gives a reduction in thermal performance and as well a potential risk of under-deposit corrosion. Another effect is increased pressure drop over the heat exchanger. If it then is connected with pumps or compressors in the same loop, these will get a higher workload and due to that increased energy consumption as well as increased wear and tear.

Alfa Laval supplies a wide range of cleaning agents suitable for removing most of these troublesome deposits and restoring performance to optimal levels.

When having a high value equipment as an AlfaNova the means of preventing a decrease of performance is to clean it by using an Alfa Laval Cleaning-in-Place (CIP) unit. When cleaning a unit one must seal off the heat exchanger from the surrounding and drain it, as described in the attached figure. If one

has two heat exchangers in parallel, one does not need to loose any performance totally, just clean one unit at a time.

Alfa Laval CIP units are available in a wide range of standard sizes, with optional extras that include reversible flow and explosion-proof capabilities.

Alfa Laval CIP units can be used for all types of heat exchangers, including spiral heat exchangers, shell-and-tube heat exchangers and gasketed, welded and brazed plate heat exchangers.

Concept

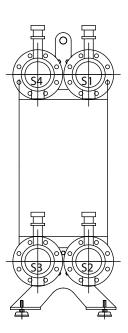
Alfa Laval CIP units are simplicity itself:

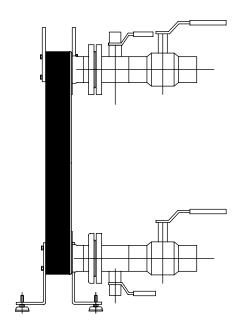
- Connect the Alfa Laval CIP unit to the heat exchanger
- Mix the cleaning agent with water in the tank
- Circulate the cleaning solution a couple of hours
- Drain and rinse
- Disconnect the CIP unit
- The heat exchanger is back to full performance capacity*

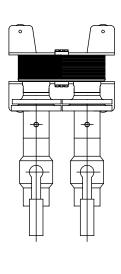
Alfa Laval CIP units are a cost-effective way to achieve better performance and the cleaning agents used are, of course, environmentally friendly.

In addition to boosting the performance of all kinds of heat exchangers, Alfa Laval cleaning agents extend the operating time between cleaning cycles and prolong the overall lifetime of the heat exchangers without damaging the plates.

* Only if the cleaning takes place with regular intervals, circulation in the channels is possible in order for the cleaning agents to remove the deposits.









Alfa Laval in brief

Alfa Laval is a leading global provider of specialized products and engineered solutions.

Our equipment, systems and services are dedicated to helping customers to optimize the performance of their processes. Time and time again.

We help our customers to heat, cool, separate and transport products such as oil, water, chemicals, beverages, foodstuffs, starch and pharmaceuticals.

Our worldwide organization works closely with customers in almost 100 countries to help them stay ahead.

How to contact Alfa Laval

Up-to-date Alfa Laval contact details for all countries are always available on our website at www.alfalaval.com